

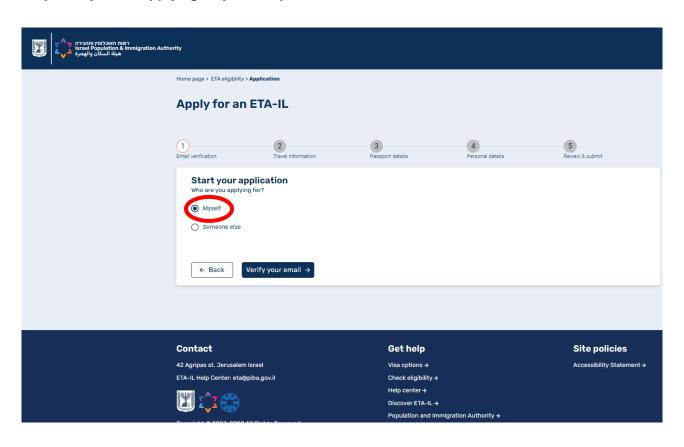
Dear Partners,

As of January 1, 2025, all travelers to Israel must obtain a valid electronic travel authorization (ETA-IL) prior to entering the country. The online application only takes a few minutes, and you will want to select "Visit (Tourism)" as the primary reason for your entry (do not select "Volunteering"). The ETA-IL is valid for two years and costs 25 NIS (~US\$7.00). Apply for the ETA-IL at least 72 hours before your departure, and we advise you to carry a printed copy during your travels.

To obtain your electronic travel authorization, go to https://israel-entry.piba.gov.il. Below is a manual explaining the steps in order to complete the entry application

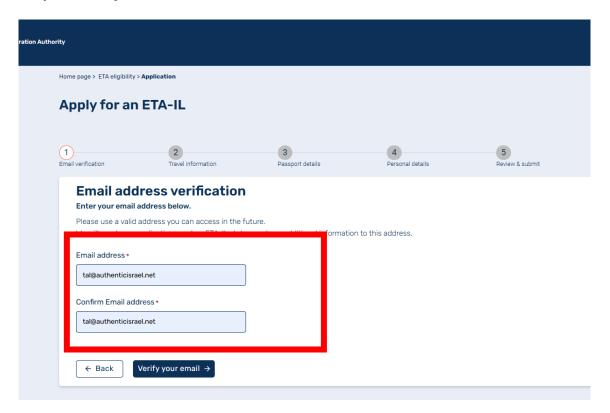
NOTE: The ETA-IL does not pertain to travelers entering Israel with an Israeli passport.

Step 1 - If you are applying for yourself please mark it here

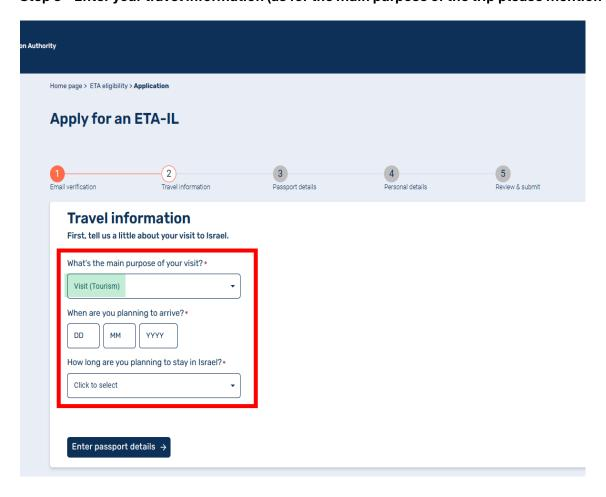




Step 2 - Enter your email address - a verification code will be sent to that email



Step 3 – Enter your travel information (as for the main purpose of the trip please mention "visit")





Step 4 – Enter your passport details (note if your passport is biometric)

Passport details	your passport. Make sure this is the same passport you will use to enter Israel.
You can only apply for an ETA-IL if your pas	
We recommend you keep your passport with	you and check that all information is accurate before you continue.
Travel document type* ⑦	Passport number * ⑦
Regular passport (national)	123456
Passport country code * ②	Nationality * ②
USA (United States of America)	▼ United States of America ▼
ls your passport biometric?*	
No Yes	
Family name (surname) • ②	First name (given name) • ⑦
Hadad	Tal
Date of issue * ②	Date of expiry • ⑦
01 01 2022	01 01 2032
Date of birth *	Place of birth*
24 05 1980	United States of America
Gender*	

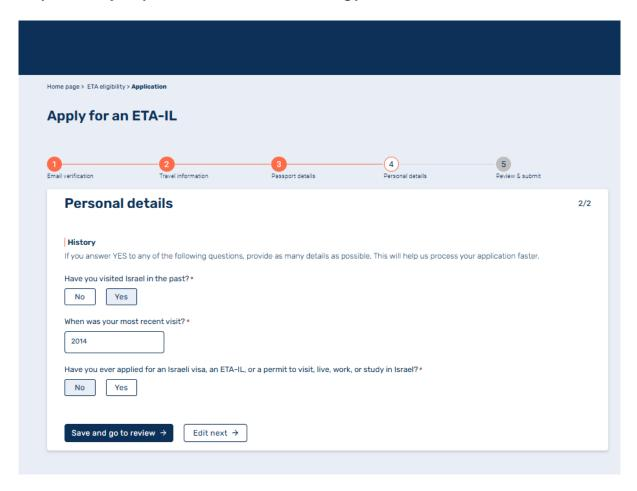


Step 5 - Enter your personal information

es, other than the one mentioned in your passport details?
,
Father's first name (given name) •
Obama
Mother's first name (given name) *
Streep
hem to get in touch if we have any urgent questions.
1
City •
Washington

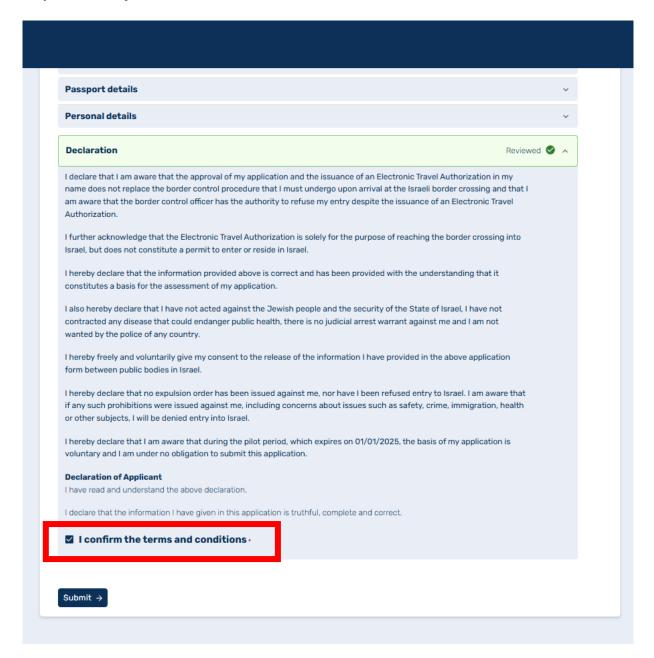


Step 6 - Enter your personal information, including previous travel to Israel





Step 7 - Review your details and click Declaration to confirm the terms and conditions



Step 8 – you will receive your entry approval by email within 72 hours – be sure to travel with a digital copy, and we recommend carrying a printed copy as well.